Keysight N6780 Series

Source/Measure Units (SMUs) for the N6700 Modular Power System N6781A 2-Quadrant Source/Measure Unit for Battery Drain Analysis (20 W)

N6782A 2-Quadrant Source/Measure Unit for Functional Test (20 W)

N6784A 4-Quadrant General Purpose Source/Measure Unit (20 W)

N6785A 2-Quadrant Source/Measure Unit for Battery Drain Analysis (80 W)

N6786A 2-Quadrant Source/Measure Unit for Functional Test (80 W)

Deliver exceptional battery life

Only Keysight's N6780 Series SMUs let you visualize current drain from nA to A in one pass and one picture unlocking insights to deliver exceptional battery life







Deliver exceptional battery life

For many years, the trend in the consumer electronics market has been to make an increasing number of devices integrated and portable. As a result, smartphones, "phablets," eBook readers, tablets, and MP3 players with multiple functions and features have emerged. Over the past few years, these devices have and continue to grow in size and power consumption. Aside from functionality and features, battery life has become the single-most critical factor to product differentiation and customer satisfaction.

Only Keysight's N6780 Series SMUs let you visualize current drain from nA to A in one pass and one picture unlocking insights to deliver exceptional battery life.

Key Features

- Exceptional sourcing: Accurately emulate a battery
 - Stable, glitch-free sourcing and sinking (charge/eLoad), just like a battery
 - Programmable output resistance mimics the battery's internal resistance
- Exceptional measurement: Make measurements you didn't think were possible
 - Characterize your device's off-, sleep-, and transmit-mode current in one pass and one picture with Keysight's exclusive, patented seamless measurement ranging technology - no need to make multiple measurement sweeps
 - Perform battery rundown tests and characterize how your device performs with an actual battery with the SMU's ammeter (zero-burden current shunt) mode
- Exceptional Analysis: See your device's power consumption like never before
 - Built-in digitizers measure and log voltage, current, and power every ~5 μs (~200 kHz)
 - 14585A software provides scope, data logger, and CCDF functionality to see and analyze short- and long-term power usage

Keysight patented feature: Seamless Dynamic Measurements

N6781A, N6782A, N6785A, and N6786A

Measuring static current accurately can be a challenge. Measuring dynamic currents from nA to A is an even greater challenge. Depending on the level of current, a different precision measurement resistor must be used, representing a measurement range in the power supply.

The N6781A, N6782A, N6785A, and N6786A have multiple current measurement ranges making them tuned to measure the different operating states of a device; off-, sleep-, standby-, and transmit-mode. In addition, the top three ranges support a Keysight Technologies, Inc. exclusive feature called "seamless measurement ranging." When you enable this feature, as the current drawn by the device under test (DUT) changes, the SMU automatically and instantaneously detects which current measurement range will return the most precise measurement and changes to that range seamlessly. When combined with the SMU's built-in 18-bit digitizers, seamless measurement ranging enables unprecedented effective vertical resolution of ~28-bits. This provides unrivaled productivity gains and insights into power consumption never possible before. Only Keysight's N6780 Series SMUs let you visualize current drain from nA to A in one pass and one picture unlocking insights to deliver exceptional battery life.

The N6784A also has multiple measurement ranges, but does not support seamless measurement ranging.

14585A Control and Analysis Software

The software for the DC power analyzer compliments the front panel of the N6705 mainframe, offering advanced functionality and PC control. It is a flexible R&D tool for any application. It can control any of the N6700 family's over 30 DC power modules when installed in a N6705 mainframe. When used to control an N6781A or N6785A SMU, it can be used for advanced battery drain analysis applications.

Key features

- Compliments the N6705 DC power analyzer's front panel controls.
- Control and analyze data from up to four N6705 DC power analyzer mainframes and any installed modules at once – that's up to 16 power supplies simultaneously.
- Easily create complex waveforms to stimulate or load down a DUT by inputting a formula, choosing from built-in, or importing waveform data.
- Enhanced control and analysis of data with familiar PC controls and large display.

www.keysight.com/find/14585

Applications

- N6781A and N6785A SMUs are tuned for battery drain analysis of any and all battery-powered devices from 20 W to 80 W, including e-Book readers, MP3 players, wireless mice, mobile phones, large smartphone "phablets," tablets, and military radios.
- N6782A and N6786A SMUs are tuned for functional tests of devices such as DC/DC converters, PMUs, PMICs, and power amplifiers from 20 W to 80 W.
- N6784A SMU is designed to be a versatile tool for general-purpose applications in automated test systems or on an R&D bench.
- 14585A software compliments the N6781A and N6785A SMUs when used with the N6705 DC power analyzer by adding advanced battery drain functionality such as statistical analysis. However, it is also useful as a generic R&D power analysis tool since any of the over 30 other N6700 Series DC power modules can be controlled by the software when installed in an N6705 mainframe

N6781A and N6785A are SMUs tuned for battery drain analysis

Unlike any other product available today, the N6781A and N6785A offer the features necessary to accurately capture the power consumption of portable, battery-powered devices from 20 W to 80 W. When used with the Keysight 14585A software, the N6781A and N6785A become an even more powerful battery drain analysis solution offering even further insights into your measurements. Whether the DUT is an e-Book reader, MP3 player, mobile phone, "phablet," tablet, or pacemaker, the N6781A and N6785A's seamless measurement ranging, programmable output resistance, and auxiliary DVM combine to be the only solution on the market that helps you deliver exceptional battery life.

- Deliver exceptional battery life with insight into your device's power consumption you can get nowhere else
- Measure all modes of operation simultaneously, no need to change measurement ranges with seamless, dynamic measurements down to nA and μV
- More accurately emulate performance of a battery with internal resistance of a battery using the programmable output resistance of the N6781A and N6785A.
- Perform tests with the actual battery monitor your battery's voltage with the built-in auxiliary voltage measurement system while using the SMU's ammeter mode (zero-burden current shunt) to perform real-world battery rundown tests
- Easily make sense of your measurements scope, data logger, and complementary cumulative distribution function (CCDF) statistical analysis all help you understand what you've measured

N6782A and N6786A are ideal for advanced functional test

The ability to modulate the output up to 100 kHz along with 2-quadrant operation makes the N6782A and N6786A a perfect fit for advanced functional test of a variety of devices such as DC/DC converters, power management units, power amplifiers, and power management ICs (PMICs) from 20 W to 80 W.

- Stimulate the input stage of your DUT with fast sourcing and waveforms up to 100 kHz using the advanced arbitrary waveform generation feature.
- The output stage can be loaded down and measured with the electronic load capabilities of the N6782A and N6786A, providing a total test solution

N6784A SMU is an ideal general-purpose tool

General-purpose applications can span many different industries and many different devices under test. The N6784A SMU's glitch-free operation ensures safe usage with the DUT during output and measurement range changes, even with capacitances of up to 150 µF. This enables use with a wide variety of DUTs. Its 4-quadrant operation enables it to act as a bipolar power supply or a bipolar electronic load, for added versatility.

- Glitch-free operation ensures that during programmed output or measurement ranges changes, the N6784A's output voltage and current remain steady and the DUT remains damage-free.
- Four current programming ranges (3 A, 300 mA, 100 mA, and 10 mA) enables the N6784A to be a precise current source or electronic load down to μ A.

Emulation modes to enhance usability

All of the N6780 Series SMUs have user-selectable emulation modes to improve usability and productivity by instantly configuring the SMU for the most common use cases. When one of the emulation modes is selected, the SMU optimizes all of its features and settings for that particular use case.

Emulation modes

- 4-quadrant power supply (N6784A only)
- 2-quadrant power supply
- Unipolar power supply (i.e. 1-quadrant)
- CC load
- CV load
- Voltage measure (i.e. voltmeter mode)
- Current measure (i.e. ammeter mode)
- Battery emulator (N6781A and N6785A only)
- Battery charger (N6781A and N6785A only)

www.keysight.com/find/n6781 www.keysight.com/find/n6782 www.keysight.com/find/n6784 www.keysight.com/find/n6785 www.keysight.com/find/n6786

N6781A/82A/84A Performance Specifications

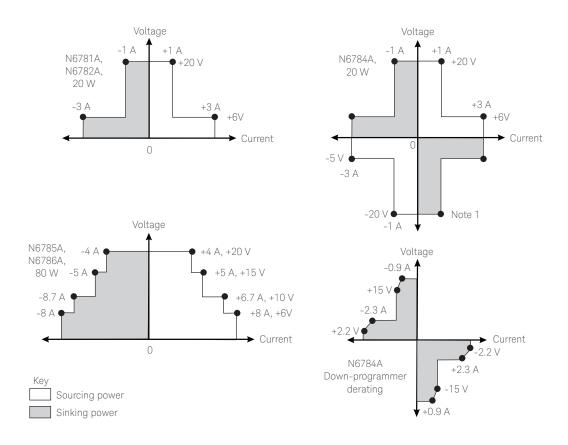
This is an abbreviated list of specifications and characteristics. For the full list of specifications and characteristics, please see Chapter 5 in the Keysight N6700 Series Power Modules Specifications Guide, literature number N6700-90001 (http://literature.cdn.keysight.com/litweb/pdf/N6700-90001.pdf)

	N6781A, N6782A	N6784A	N6785A, N6786A	
DC output ratings:				
Voltage	+ 20 V/6V	20 V / 6 V	20 V/15 V/10 V/6 V	
Current (derated 1% per °C above 30°C)	±1A/± 3 A	± 1 A / ±3 A	±4 A/±5 A/±6.7 A/±8 A	
Power	20 W	20 W	80 W	
Output voltage ripple & noise (PARD): (from	20 Hz - 20 MHz, at full load)			
CV peak-to-peak	12 mV	12 mV	15 mV	
CV rms	1.2 mV	1.2 mV	1.5 mV	
Load effect (load regulation): (For any load change, based on a load lead do	op 1.0 V. The load lead drop redu	uces the maximum available voltage	at the load.)	
Voltage, 20 V, 15 V, 10 V, & 6 V ranges	700 μV, Ν/Α, Ν/Α, 400 μV	700 μV, Ν/Α, Ν/Α, 400 μV	700 μV	
Current, 3 A, 1 A, & 300 mA ranges	100 μΑ, 50 μΑ	100 μΑ, 50 μΑ	N/A	
Current, 8 A, 6.7 A, 5 A, & 4 A ranges	-	-	400 μΑ	
Programming accuracy: (At 23 °C ±5 °C after 30 min. warm-up. Applies from minimum to maximum programming range at any load.)				
Voltage, 20 V range	0.025% + 1.8 mV	0.025% + 1.8 mV	0.025% + 1.8 mV	
Voltage, 15 V & 10 V ranges	-	-	0.025% + 1.8 mV	
Voltage, 6 V range	0.025% + 600 μV	0.025% + 600 μV	0.025% + 1.8 mV	
Voltage, 600 mV range	0.025% + 200 μV	0.025% + 200 μV	-	
Current, 8 A, 6.7 A, 5 A, & 4 A ranges	-	-	0.04% + 1.5 mA	
Current, 3 A & 1 A range	0.04% + 300 μΑ	0.04% + 300 μΑ	-	
Current, 300 mA range	0.03% + 150 μΑ	-	-	
Current, 100 mA range	-	0.03% + 12 μΑ	-	
Current, 10 mA range	-	0.025% + 5 μΑ	-	
Resistance (in 20 V output range)	$0.1\% + 3 \text{ m}\Omega$	-	0.1% + 1 m Ω	
Resistance for 15 V & 10 V ranges	-	-	0.1% + 1 m Ω	
Resistance (in 6 V output range)	0.1% + 1.5 mΩ	-	0.1% + 1 m Ω	
Measurement accuracy: (at 23 °C ±5 °C)				
Voltage, 20 V range	0.025% + 1.2 mV	0.025% + 1.2 mV	0.025% + 1.8 mV	
Voltage, 1 V range	0.025% + 75 μV	0.025% + 75 μV	-	
Voltage, 100 mV range	0.025% + 50 μV	0.025% + 50 μV	-	
Auxiliary Voltage Measurement Input	0.025% + 5 mV	-	0.025% + 5 mV	
Current, 8 A range	-	-	0.04% + 1.5 mA	
Current, 3 A range	0.03% + 250 μΑ	0.03% + 250 μΑ	-	
Current, 100 mA range	0.025% + 10 μΑ	0.025% + 10 μΑ	0.025% + 10 μΑ	
Current, 1 mA range	0.025% + 100 nA	0.025% + 100 nA	0.025% + 100 nA	
Current, 10 μA range	0.025% + 8 nA	0.025% + 8 nA	-	
Load transient response time in Voltag With 150 μF cap (ESR=50 m Ω) at load, remote		The state of the s	setup information.	
Rise time (10% to 90%)	10 μs	10 μs	10 μs	
Settling band 20 V range with a 0.8 A load step 15 V & 10 V range with a 1.4 A load step	± 10 mV	± 10 mV -	± 20 mV ± 20 mV	
6 V range with a 1.4 A load step	± 20 mV	± 20 mV	± 20 mV	
Recovery time	≤ 35 µs	≤ 35 µs	≤ 35 µs	

N6781A/82A/84A Performance Specifications, continued

	N6781A, N6782A	N6784A	N6785A, N6786A
Source effect (line regulation)			
Voltage	300 μV	300 μV	100 uV
Current	60 μΑ	60 μΑ	100 uA

Supplemental Characteristics



Note 1.

When sinking power, the N6784A model can operate at the maximum rated output power for only a limited amount of time. The unit monitors the temperature of the internal power devices and latches the output off if the output power has exceeded its safe limits. A protect clear is required to resume normal operation. The condition is annunciated by the OT status bit. Refer to the downprogrammer derating figure for the values of the safe limit boundaries.

Unless otherwise noted, specifications are warranted over the ambient temperature range of 0 to 55 °C after a 30-minute warm-up period. Unless otherwise noted, specifications apply at the mainframe output terminals, with each module's sense terminals internally connected to its output terminals (local sensing).

For the setup conditions and verification/calibration, refer to the *Keysight N6705B Service Guide* (literature number N6705-90010) http://literature.cdn.keysight.com/litweb/pdf/N6705-90010.pdf

Supplemental characteristics are not warranted but are descriptions of performance determined either by design or by type testing. All supplemental characteristics are typical unless otherwise noted.



Ordering information

Model Number	Description
N6781A	2-Quadrant Source/Measure Unit for Battery Drain Analysis (20 W)
N6782A	2-Quadrant Source/Measure Unit for Functional Test (20 W)
N6784A	4-Quadrant General Purpose Source/Measure Unit (20 W)
N6785A	2-Quadrant Source/Measure Unit for Battery Drain Analysis (80 W)
N6786A	2-Quadrant Source/Measure Unit for Functional Test (80 W)
N6705B-056	Software License to Control N6705A/B with 14585A Control and Analysis Software
	(Option to the N6705B when ordered new)
N6705U-056	Upgrade an N6705A/B DC Power Analyzer with 14585A Software License
N6705U-057	Upgrade kit, rear panel only - replaces rear panel of N6705A with that of N6705B
N6705U-058	SMU accessories - output adapter kit for N6705A, cable extensions for N6785A/86A

Web resources

Visit our web sites for additional product information and literature.

N6780 Series SMUs www.keysight.com/find/N6781 www.keysight.com/find/N6782 www.keysight.com/find/N6784 www.keysight.com/find/N6785 www.keysight.com/find/N6786

14585A Control and Analysis Software www.keysight.com/find/14585

N6705B DC Power Analyzer www.keysight.com/find/N6705

N6700 Modular Power System www.keysight.com/find/N6700

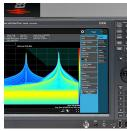
Related literature

Keysight DC Power Analyzer Product Overview, literature number 5989-6319EN
Keysight N6705 DC Power Analyzer User's Guide, literature number N6705-90001
Keysight N6705 DC Power Analyzer Service Guide, literature number N6705-90010
Keysight N6700 MPS Low-Profile Modular Power System Product Overview, literature number 5989-1411EN
Keysight N6700 Series Power Modules Specifications Guide, literature number N6700-90001.

Evolving

Our unique combination of hardware, software, support, and people can help you reach your next breakthrough. We are unlocking the future of technology.







From Hewlett-Packard to Agilent to Keysight

myKeysight

myKeysight

www.keysight.com/find/mykeysight

A personalized view into the information most relevant to you.

Keysight Infoline

Keysight Infoline

www.keysight.com/find/Infoline

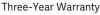
Keysight's insight to best in class information management. Free access to your Keysight equipment company reports and e-library.

KEYSIGHT SERVICES

Keysight Services

www.keysight.com/find/services

Our deep offering in design, test, and measurement services deploys an industry-leading array of people, processes, and tools. The result? We help you implement new technologies and engineer improved processes that lower costs.





www.keysight.com/find/ThreeYearWarranty

Keysight's committed to superior product quality and lower total cost of ownership. Keysight is the only test and measurement company with three-year warranty standard on all instruments, worldwide. And, we provide a one-year warranty on many accessories, calibration devices, systems and custom products.





www.keysight.com/find/AssurancePlans

Up to ten years of protection and no budgetary surprises to ensure your instruments are operating to specification, so you can rely on accurate measurements.

Keysight Channel Partners

www.keysight.com/find/channelpartners

Get the best of both worlds: Keysight's measurement expertise and product breadth, combined with channel partner convenience.

www.keysight.com/find/solution-5Gtestbed

For more information on Keysight Technologies' products, applications or services, please contact your local Keysight office. The complete list is available at: www.keysight.com/find/contactus

Americas

Canada (877) 894 4414 Brazil 55 11 3351 7010 Mexico 001 800 254 2440 United States (800) 829 4444

Asia Pacific

1 800 629 485 Australia China 800 810 0189 800 938 693 Hong Kong India 1 800 11 2626 Japan 0120 (421) 345 Korea 080 769 0800 1 800 888 848 Malaysia Singapore 1 800 375 8100 0800 047 866 Taiwan Other AP Countries (65) 6375 8100

Europe & Middle East

For other unlisted countries: www.keysight.com/find/contactus (BP-06-08-16)

0800 0260637



United Kingdom

www.keysight.com/go/quality

Keysight Technologies, Inc.
DEKRA Certified ISO 9001:2015
Quality Management System



This information is subject to change without notice.

© Keysight Technologies, 2012 - 2016

Published in USA, July 15, 2016

5990-5829EN

www.keysight.com